

Market Movement from 16th Nov 2020 to 21st Nov 2020

- NY December future is now on notice day so most of the trade rolled over to March. NY March is now lead month. Spread was attractive so roll over was easy.
 NY December gained 242 points while March gained 256 points during the week.
 This Bullish trend was due to some positive news of corona vaccine. Also, technically market was able to stay above trend line.
- U. S. Export Sales were lower than last week but commitment is above average and U.S. is committed 68% of the USDA export target. Shipment also good and easy to achieve target of 14.6 million bales.
- Indian physical market on strong gain with help of MSP procurement and strong mood of farmers. After festival season, Indian cotton gained more than 1,000 Rs per candy. Indian kapas rate now near to MSP. Strong cotton as well as cottonseed giving double support to raw material price.
- Indian export is on slow pace due to higher rate and less availability in open market. Indian cotton yarn market is firm and very good inquiry from overseas markets. Domestic consumers are daily buyers to support Bull-run.
- CCI was also able to sale some small quantity during week.
- Daily All India arrival remained nearly between 1,80,000 to 2,10,000 bales a day.
- After festival season Gujarat arrivals started with 35,000 to 40,000 bales a day.
- Gujcot spot rate remained between 40,600 to 41,900 during this week.
- Indian rupee remained stable between 74.16 to 74.60 against USD compared to last week.



GUJCOT TRADE ASSOCIATIONWEEKLY REPORT21-Nov-2020

Global

US Weekly Export Sales

- Net UPLAND sales of 1,31,400 RB for 2020-2021 were down 45 percent from the previous week and 40 percent from the prior 4-week average. Increases primarily for Vietnam (64,000 RB, including 4,700 RB switched from China and 2,100 RB switched from Japan), Pakistan (33,100 RB), Turkey (22,500 RB), Indonesia (13,100 RB, including 2,900 RB switched from Japan and decreases of 300 RB), and Malaysia (5,500 RB), were offset by reductions primarily for China (24,200 RB) and Japan (5,000 RB).
- UPLAND Exports of 2,77,300 RB were down 5 percent from the previous week, but up 13 percent from the prior 4-week average. Exports were primarily to China (1,34,700 RB), Pakistan (34,800 RB), Vietnam (33,700 RB), Turkey (17,600 RB), and Mexico (13,900 RB).

US Export Sales	12-Nov-2020			
Marketing Year 2020-21				
Upland Gross Sales	1,79,300			
Cancellation	47,900			
Net Upland Sales	1,31,400			
PIMA Gross Sales	4,600			
Cancellation	0			
Net PIMA Sales	4,600			
Total Gross Sales	1,83,900			
Total Cancellation	47,900			
Total Net Sales	1,36,000			
Shipme	nts			
UPLAND	2,77,300			
PIMA	19,100			
Total Shipment	2,96,400			
Marketing Yea	ar 2021-22			
Net Upland Sales	0			
Net PIMA Sales	0			
Total Net Sales	0			
All Figures in US	Running Bale			

- Net sales of PIMA totaling 4,600 RB--a marketing-year low--were down 77 percent from the previous week and 82 percent from the prior 4-week average. Increases were primarily for Turkey (1,600 RB), Thailand (1,200 RB), El Salvador (600 RB), Peru (500 RB), and Taiwan (400 RB).
- PIMA Exports of 19,100 RB were down 12 percent from the previous week, but up 14 percent from the prior 4-week average. The destinations were primarily to China (4,600 RB), Vietnam (3,200 RB), India (3,200 RB), Peru (2,700 RB), and Bangladesh (2,300 RB).



WEEKLY REPORT 21-Nov-2020

Gujarat Spot Rate Weekly Changes							
	Staple	Mic. 14		21-11-2020	Change	Change (in Per.)	
Variety	Length		14-11-2020		w/w	w/w	
Shankar 6	29 mm	3.8	40,550	41,900	1,350	3.22%	
V-797 13 % Trash		26,700	27,250	550	2.02%		
MCX Spot Rate		19,520	19,890	370	1.86%		
USD-INR Exchange			74.60	74.16	-0.44	-0.59%	

	Average Rate of Last week						
	Staple Length	Mic.	Price Range				
Variety			Low	High	Average Of 4 Days		
Shankar 6	29	3.8	40,600	41,900	41,225		
Shankar 6	28.5	3.7	No Quote	No Quote	No Quote		
Shankar 6	28	3.6	No Quote	No Quote	No Quote		
Shankar 6	27	3.2	No Quote	No Quote	No Quote		
Shankar 6	26	3.0	No Quote	No Quote	No Quote		
V-797 13% Trash			26,700	27,250	27,025		
м	MCX Spot Rate			19,890	19,758		
USD	Exchange Rate		74.16	74.60	74.30		

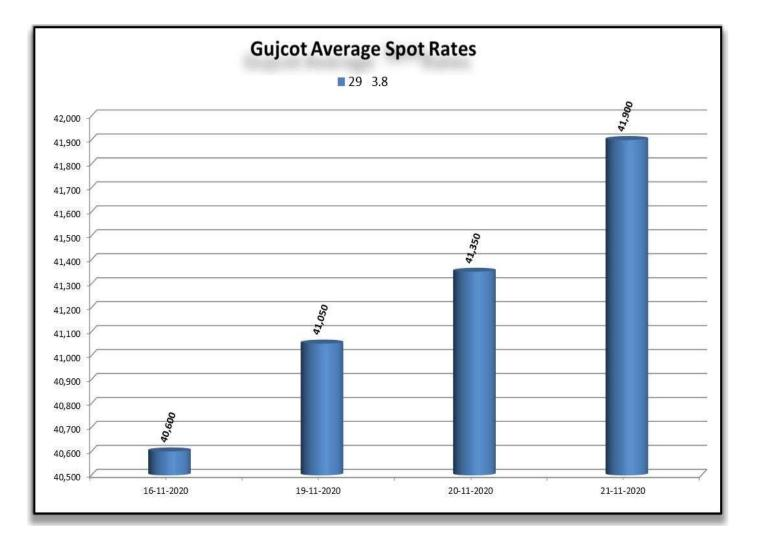
Rate of Last Week						
Date	te 29 3.8 V-797 MCX Spot Rate					
16-11-2020	40,600	26,700	19,520	74.60		
19-11-2020	41,050	27,050	19,730	74.26		
20-11-2020	41,350	27,100	19,890	74.16		
21-11-2020	41,900	27,250	19,890	74.16		

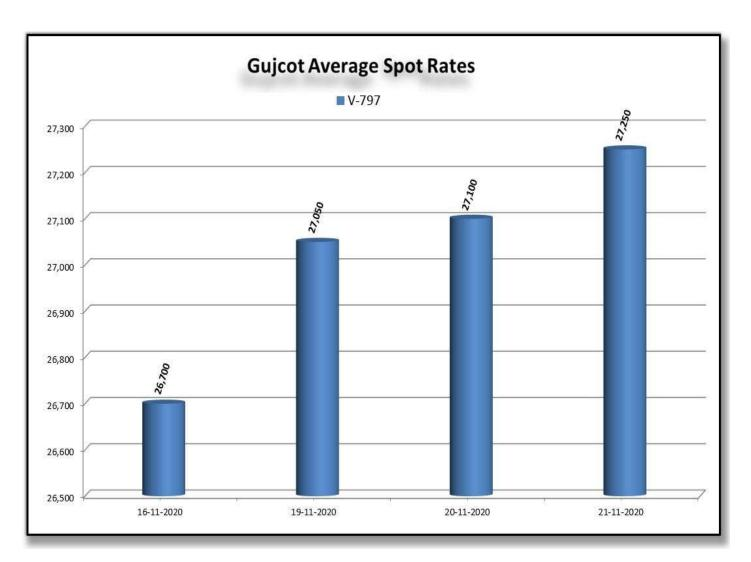


GUJCOT TRADE ASSOCIATION

WEEKLY REPORT

21-Nov-2020



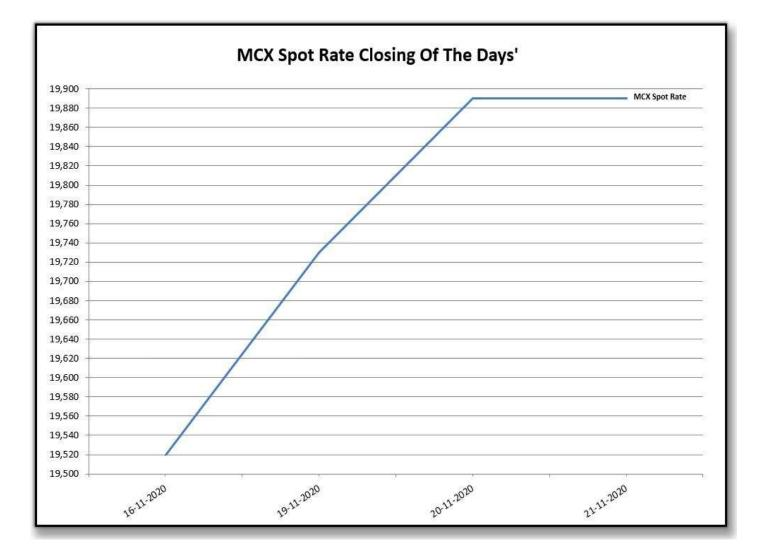


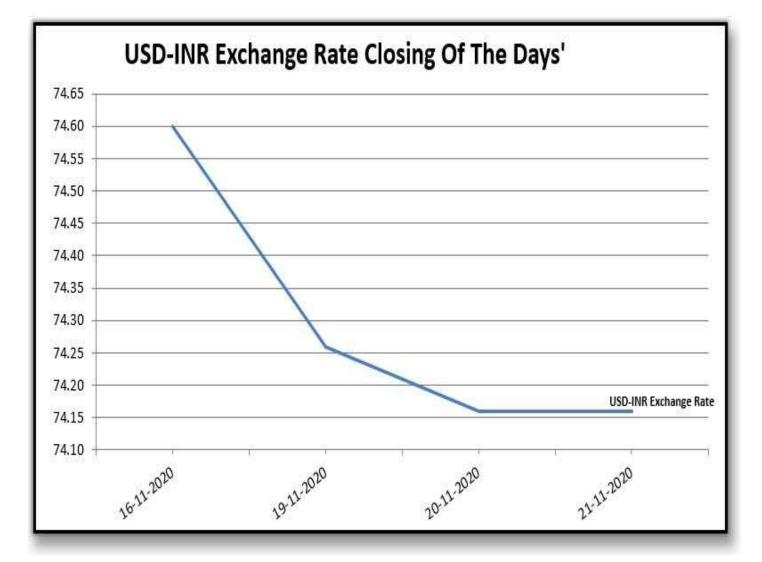


GUJCOT TRADE ASSOCIATION

WEEKLY REPORT

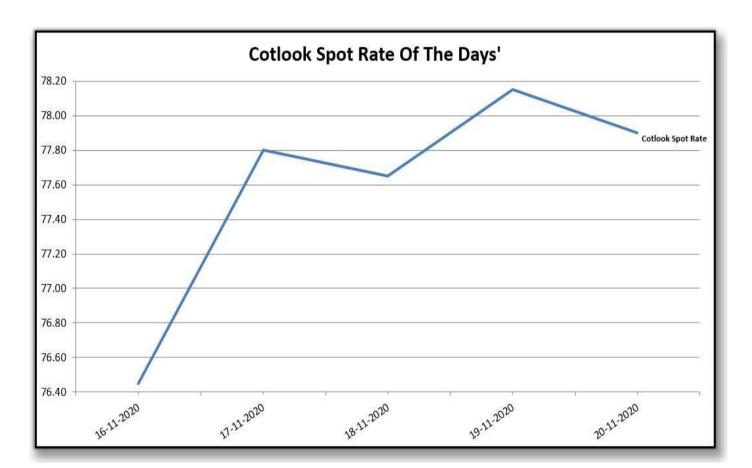
21-Nov-2020

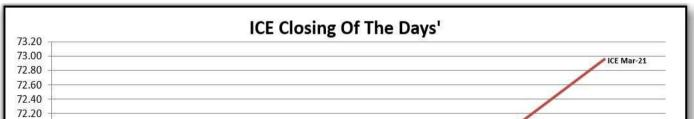


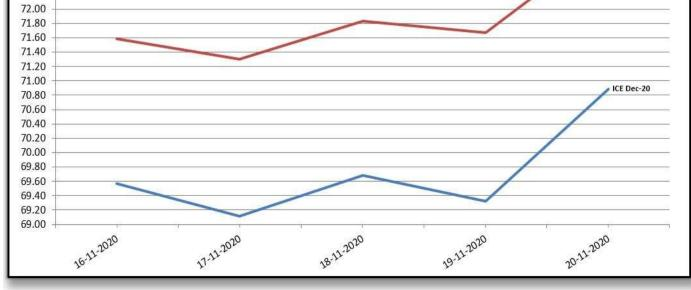


Gujaral

Foreign Indices					
Date	Cotlook	ICE			
	Spot Rate	Dec-20	Mar-21		
16-11-2020	76.45	69.57	71.58		
17-11-2020	77.80	69.11	71.30		
18-11-2020	77.65	69.68	71.83		
19-11-2020	78.15	69.32	71.67		
20-11-2020	77.90	70.88	72.96		



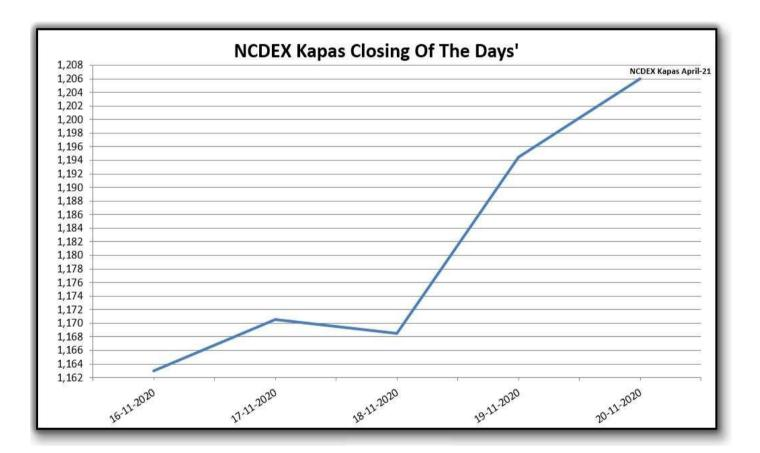





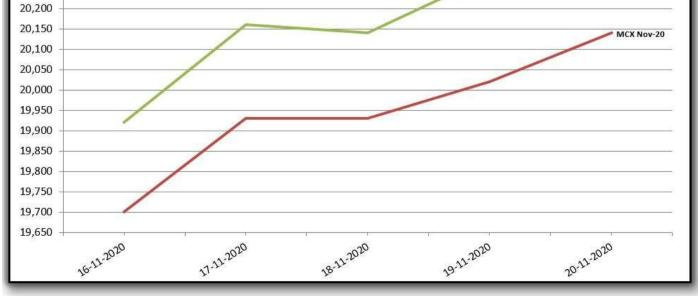
www.gujcot.com

Sujaral

Indian Indices					
Date	NCDEX Kapas		мсх		
	30-Apr-2021	Nov-20	Dec-20		
16-11-2020	1,163.00	19,700	19,920		
17-11-2020	1,170.50	19,930	20,160		
18-11-2020	1,168.50	19,930	20,140		
19-11-2020	1,194.50	20,020	20,280		
20-11-2020	1,206.00	20,140	20,380		





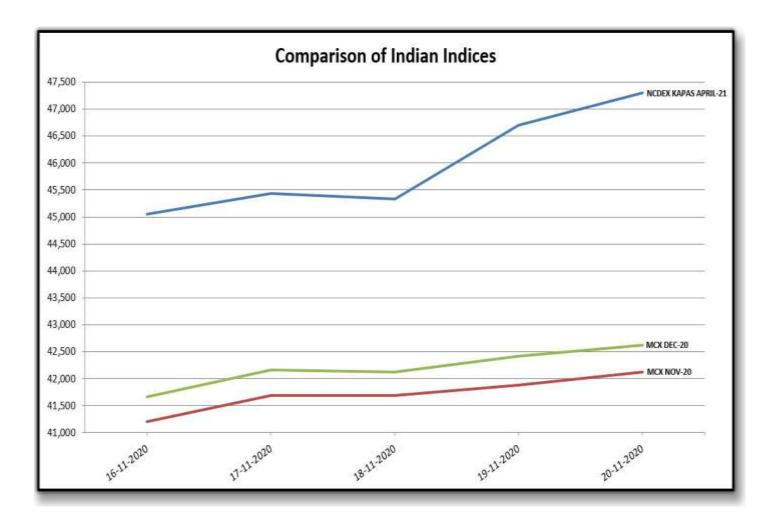


www.gujcot.com



Indian Indices in Candy Rate					
Data	NCDEX Kapas	M	CX		
Date	April	Nov-20	Dec-20		
16-11-2020	45,049	41,206	41,667		
17-11-2020	45,441	41,688	42,169		
18-11-2020	45,336	41,688	42,127		
19-11-2020	46,696	41,876	42,420		
20-11-2020	47,297	42,127	42,629		

Remark :- For NCDEX Kapas we have taken seed rate 530/20 Kg to convert in Candy.

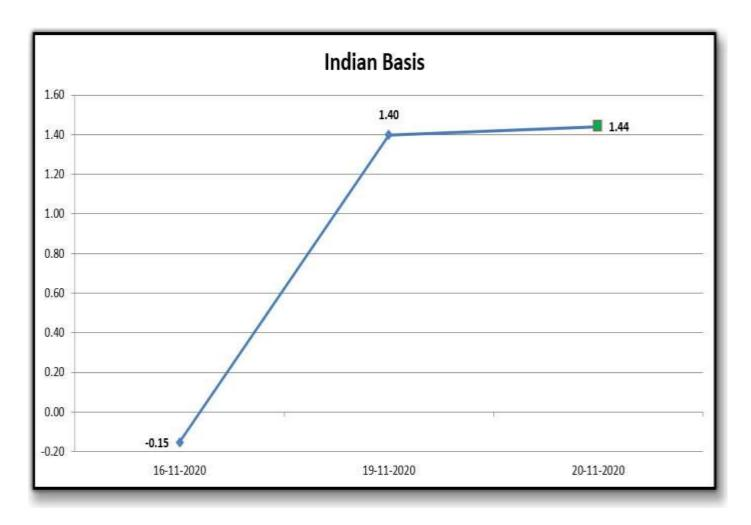




GUJCOT TRADE ASSOCIATION

WEEKLY REPORT 21-Nov-2020

Indian Basis					
DATE	29 MM	USD-INR	CENTS/LB	ICE DEC	BASIS
16-11-2020	40,600	74.60	69.42	69.57	-0.15
19-11-2020	41,050	74.26	70.51	69.11	1.40
20-11-2020	41,350	74.16	71.12	69.68	1.44





IN THE WEEK AHEAD

- Friday at 2:30 p.m. Central Commitments of Traders
- Monday at 3:00 p.m. Central Crop Progress Report
- Friday at 7:30 a.m. Central Export Sales Report

One stop solution for all cotton related reports and information.

Visit <u>https://www.gujcot.com</u>. It's updated every day in real time.

You can view

- Gujarat Daily Spot Rate at 5:30 pm and Historical Data
- Gujarat Latest Pressing Report and Historical Data
- Daily Weather Report
- Cotton Advisory Board Balance sheet and Area, Production, Yield reports from cotton season 1991-1992 to 2017-2018 estimate available from Menu->Reports
- All Historical Gujcot Weekly Reports Menu->Reports
- All India Cotton Sowing data
- Gujarat Cotton Sowing District wise Report
- US Export Sales Report
- US Crop Progress Report
- China Cotton Auction Update
- International Cotton Indices and Spot Rates.
- USDA WASDE Report
- ICE Cotton On Call Report
- And All other National & International reports and upcoming events

Report Sponsors:

Click on Sponsor's Logo to visit Sponsor's Website





P Dharmdeep Commodities Pvt. Ltd.

Report prepared by

Kalpesh Patel

Manager

Gujcot Trade Association